Public Information for ACBSP Accredited Programs at Florida State College at Jacksonville





Accreditation Council for Business Schools and Programs (ACBSP)

As part of our ACBSP accreditation, we are required to provide information to the public on the performance of our programs, including:

- Student Demographics
- Graduation Rates & Job Placement Rates
- Student Achievement
- Assessment and Program Results



Student Demographics, Enrollments, and Completion

College-wide statistics on Student Demographics, Enrollments, and Completion can be found at the following locations:

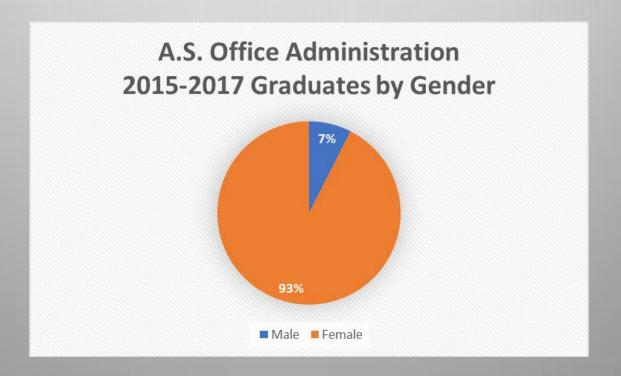
- College-wide link to most recent FSCJ Annual Fact Book: https://www.fscj.edu/discover/about-history/facts-stats
- College-wide link to FSCJ Consumer Information, including graduation rates, transfer-out rates, and job placement rates for graduates:

http://fscj.edu/discover-fscj/consumer-information



Student Demographics A.S. Office Administration

Between Summer 2015 and Spring 2017, there were 40 graduates with the A.S. in Office Administration degree. Of the 40 graduates, 37 were female and 3 were male.



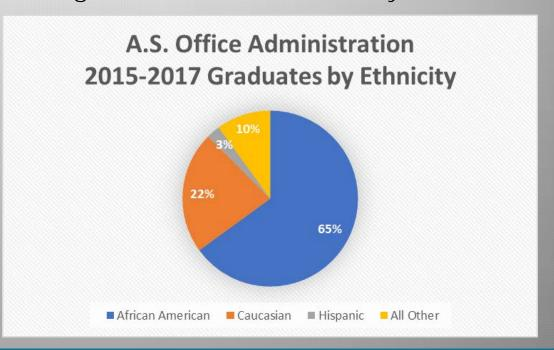


Student Demographics A.S. Office Administration

Between Summer 2015 and Spring 2017, there were 40 graduates with the A.S. in Office Administration degree.

Of the 40 graduates, the following reflects the ethnic diversity:

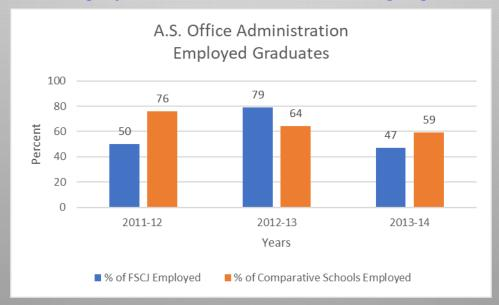
- African American 26
- Caucasian 9
- Hispanic 1
- All Other 4





Employed Graduates A.S. Office Administration

The Florida Education and Training Placement Information Program (FETPIP) data is the source for this information. Each of the 28 Florida College System Institutions are required to report student outcomes to the Florida State Department of Education annually. This data includes information on student graduation, employment, earnings, and continued education rates. The data reported lags at least two years behind but is collected in a consistent manner. The graph below represents the percent of employed FSCJ graduates compared to the percent of employed graduates of comparative schools (averaged). The data is available at: https://www.floridacollegesystem.com/data/florida_college_graduates_succeed.aspx.





Student Satisfaction Results A.S. Office Administration

To measure student satisfaction, a survey is administered in the Internship course. The students rate the Overall Program and Facilities on a scale (Very Dissatisfied, Dissatisfied, Neither Satisfied nor Dissatisfied, Satisfied, Very Satisfied). The percentages of students who rate as Satisfied or Very Satisfied with the Overall Program and Facilities for the last 5 terms are plotted on the graph below.

